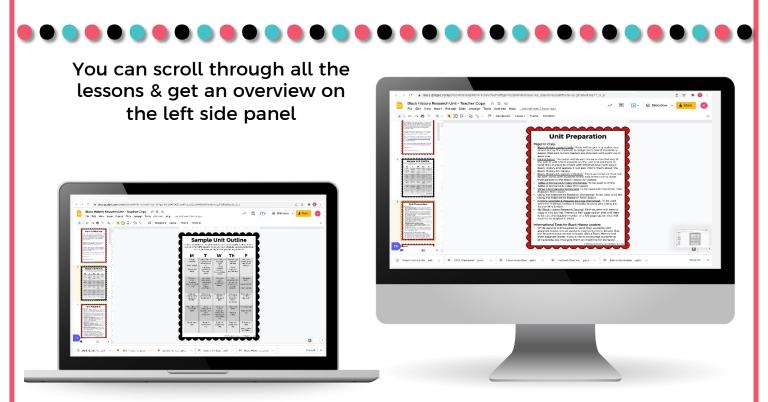




This unit can be used on any device using Google Slides! No printing required- you can assign the pages digitally. Google Slides even has a mobile app for some devices.

## Sample Unit Outline & Lesson Plans for Easy Planning



The unit sample outline gives you an idea of how you could implement the unit into your schedule. (However, feel free to implement the activities however you see fit!) We have included lesson plans to prep your students for their research projects.

# Parent Letter and Invitation to Keep Parents Involved and Informed



We have included a letter to parents and a Black History Art Gallery Fair invitation to help keep your students' parents and guardians involved and informed. You can type the dates and your name right into the letter.

## Differentiated Student Worksheets to Teach Each Element of the Research Project



is used to

The Index is found at the of the book. It is used to



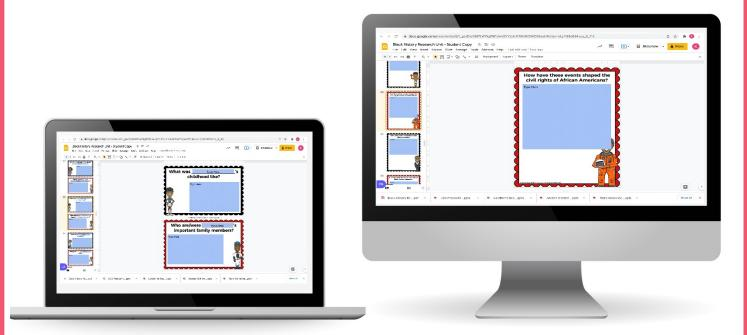
Differentiated student worksheets are included for each mini lesson. We have created these worksheets to help your students of all ages learn each element of a research project in a simple easy to understand way.

# Black History Leader Cards to Randomly Assign a Leader to Each Student to Research



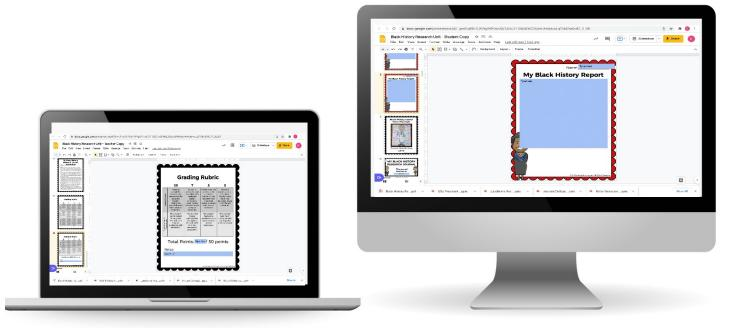
We have selected 16 important leaders in black history and have included cards spotlighting each of them for you to print, cut, and mix in a basket. Students will randomly choose which person they will research.





The student research journal pages include differentiated pages of research prompts for students covering important leaders in black history. We have also included blank pages to create your own prompts.





Students will complete their final project by writing a report about their assigned leader and then create a poster highlighting them. We have included an easy-to-follow grading rubric to make assessments quick and easy.