



This unit can be used on any device using Google Slides! No printing required- you can assign the pages digitally. Google Slides even has a mobile app for some devices.

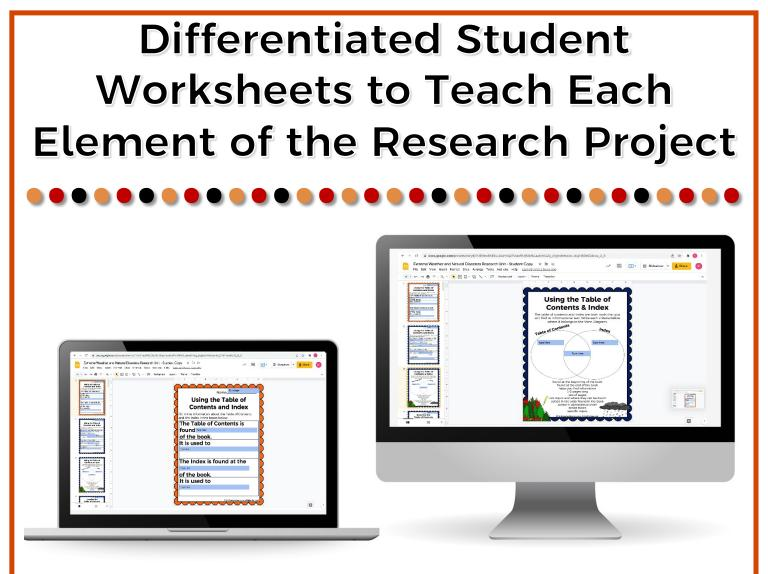
Unit Outline & Lesson Plans for Easy Planning



The unit sample outline gives you an idea of how you could implement the unit into your schedule. (However, feel free to implement the activities however you see fit!) We have included lesson plans to prep your students for their research projects.




We have included a letter to parents and an Innovation Fair invitation to help keep your students' parents and guardians involved and informed. You can type the dates and your name right into the letter.

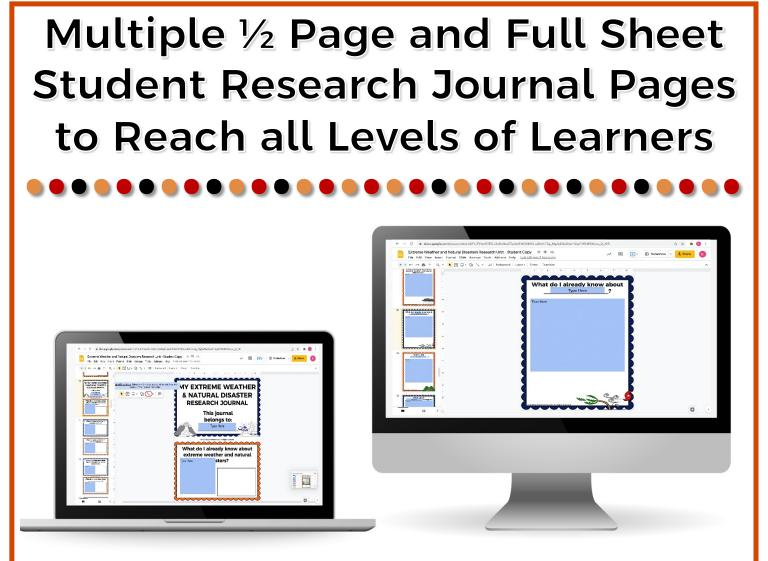


Differentiated student worksheets are included for each mini lesson. We have created these worksheets to help your students of all ages learn each element of a research project in a simple easy to understand way.

Weather & Disaster Cards to Randomly Assign a Topic to Each Student



We have selected 11 extreme weather conditions and natural disasters and have included cards spotlighting each of them for you to print, cut, and mix in a basket. Students will randomly choose which condition they will research.



The student research journal pages include differentiated pages of research prompts for students covering extreme weather and natural disasters. We have also included blank pages to create your own prompts.

Final Project With Grading Rubric for Easy Assessment of Student Understanding



Students will complete their final project by writing a report about their assigned weather condition and then create a poster. We have included an easy-to-follow grading rubric to make assessments quick and easy.